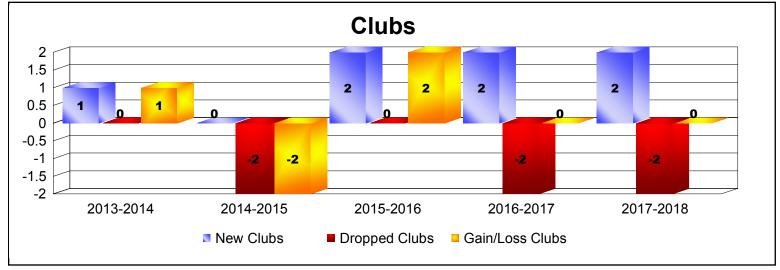
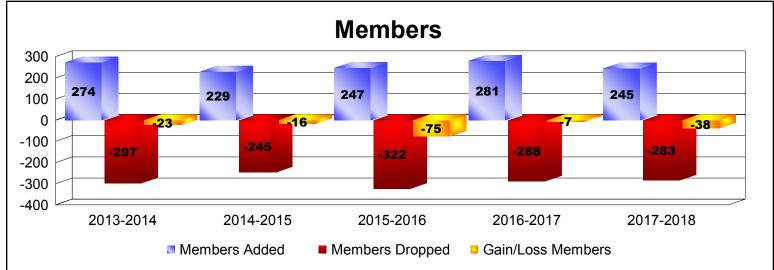
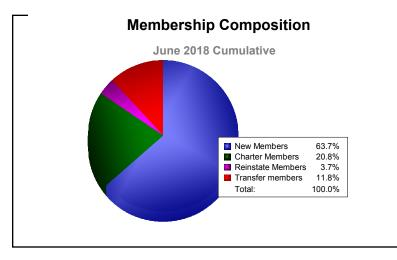
District 103 S

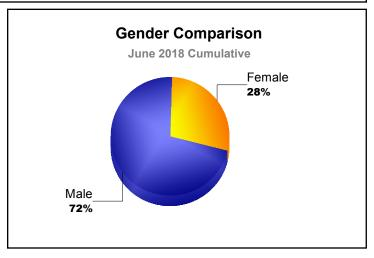
As of June 2018 Cumulative

Year	New Clubs	Dropped Clubs	Gain/ Loss Clubs	New Members	Charter Members	Reinstate Members	Transfer Members	Total Member Added	Total Members Dropped	Gain/ Loss Members
2013-2014	1	0	1	201	30	12	31	274	-297	-23
2014-2015	0	-2	-2	197	0	9	23	229	-245	-16
2015-2016	2	0	2	166	47	9	25	247	-322	-75
2016-2017	2	-2	0	194	48	9	30	281	-288	-7
2017-2018	2	-2	0	156	51	9	29	245	-283	-38
Average	1	-1	0	183	35	10	28	255	-287	-32









MBR0065 Page 1 of 1 8/27/2018 9:22:10AM